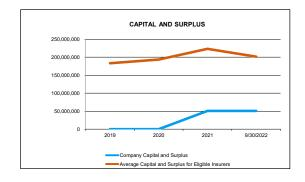
	Westfield Specialty Insurance Company				Issue Date:	12/20/2022
Insurer #:	13766339	NAIC #:	16992	AMB#	020985	

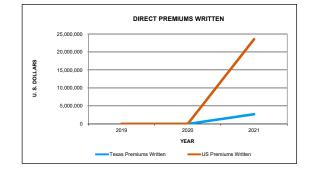
## U.S. Insurer - 2022 EVALUATION

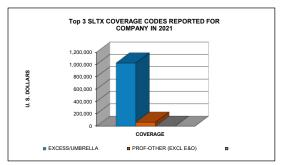
Key Dates		Location A.M. Best Rating		Group Information	
TDI Initial Date	9-Sep-21	Domicile			Insurance Group
		Ohio		Excellent	Westfield Group
Incorporation Date	29-Dec-20		Λ		Parent Company
		Main Administrative Office	$\boldsymbol{A}$	Jan-22	Ohio Farmers Insurance Company
Commenced Business	1-May-21	One Park Circle			Parent Domicile
		Westfield Center, OH, US 44251-5001			Ohio

	9/30/2022	2021	2020	2019
Capital & Surplus	51,055,000	50,636,000	0	0
Underwriting Gain (Loss)	0	0	0	0
Net Income After Tax	433,000	649,000	0	0
Cash Flow from Operations		342,000	0	0
Gross Premium		23,561,000	0	0
Net Premium	0	0	0	0
Direct Premium Total	185,531,000	23,560,000	0	0
Direct Premium in Texas (Schedule T)		2,745,000	0	0
% of Direct Premium in Texas		12%	0%	0%
Texas' Rank in writings (Schedule T)		1	1	1
SLTX Premium Processed		1,090,325		
Rank among all Texas S/L Insurers		187		
Combined Ratio		0%	0%	0%
IRIS Ratios Outside Usual Range		3	0	0

1- Gross Premium to Surplus	2- Net Premium to Surplus	3- Change in Net Premium Written (%)	
47.00%	0.00%	0.00%	
Usual Range: Less than 900%	Usual Range: Less than 300%	Usual Range: Between -33% and 33%	
4- Surplus Aid Ratio	5- Two Year Operating Ratio	Investment Yield	
3.00%	0.00%	0.00%	
Usual Range: Less than 15%	Usual Range: Less than 100%	Usual Range: Between 3% and 6.5%	
7- Gross Change in Surplus (%)	8- Net Change in Surplus (%)	9- Liabilities to Liquid Assets	
999.00%	999.00%	0.00%	
Usual Range: Between -10% and 50%	Usual Range: Between -10% and 25%	Usual Range: Less than 100%	
10- Agents Balances to Surplus	11- One Year Development to Surplus	12- Two Year Development to Surplus	
0.00%	0.00%	0.00%	
Usual Range: Less than 40%	Usual Range: Less than 20%	Usual Range: Less than 20%	
	13- Current Estimated Reserve Deficiency		
	0.00%		
	Usual Range: Less than 25%		







4 Fire	\$	235,000.00
5 Earthquake	\$	10,000.00
2021 Losses Incurred by Li	ne of Business	(LOB)
1 Other Liab (Occurrence)	\$	94,000.00
2 Other Liab (Claims-made)	\$	65,000.00
3 Allied Lines	\$	2,000.00
4 Fire	\$	1,000.00
	\$	-

2021 Premiums by Line of Business (LOB)

1,346,000.00 897,000.00 258,000.00

1 Other Liab (Occurrence) 2 Other Liab (Claims-made) 3 Allied Lines

